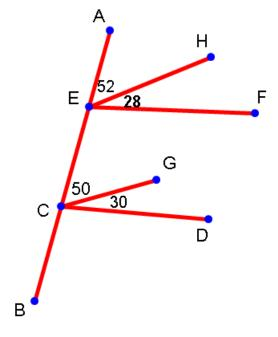
## Name:

## **Proving Parallel Lines**

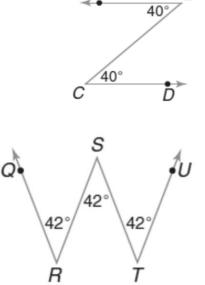
A) 1) State which segments (if any) are parallel? State the postulate or theorem that justifies your answer.



B) Name the pairs of parallel lines or segments, verify your answer

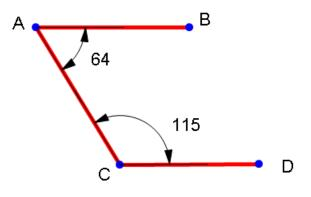
3)

2)



В

C) 4) Given the diagram below, is  $\overrightarrow{AB} \Box \overrightarrow{CD}$ 



D) 5) Given the diagram below, is  $\overrightarrow{AB} \Box \overrightarrow{ED}$ 

